## IMPLEMENTING VISION

How SD 186 Changed Multi-Phase Planning

Scan QR Code to follow along!









## OUR SCHOOLS OUR FUTURE



Following two years of planning and the passing of a sales tax referendum, **District 186** began implementation of its 34-building multi-phase plan.

Learn how the team coordinated multiple partners to ensure smooth, equitable delivery of the district's facility improvements.





# The Right STAFF



















# Agenda

### **Create A VISION**

### **Deliver with the COMMUNITY**

**Roll with the CHANGES** 





















## OUR VISION for the future of SPS facilities:



Future-focused learning environments that support the success of all students.



Smartest use of the District's financial resources.



Places our community can gather and be proud of.

## 90th IASB • IASA • IASBO JOINT ANNUAL CONFERENCE LEARN TOGETHER. LEAD TOGETHER. November 17-19, 2023 • CHICAGO • #ILjac23

# Planning Principles:

**EQUITABLE:** Each facility equipped with an auditorium, media center, science labs, kitchen/cafeteria and spaces for arts and athletics

**STUDENT CENTERED:** Students are active participants in the learning process; purposeful furniture, fixtures & equipment; ability to access technology

**SAFE & SECURE:** Transparent environment; easily observed; controlled access; a feeling of home

**UP-TO-DATE INFRASTRUCTURE:** High quality and sufficient quantity of electrical lighting; equipped with adequate outlets for various technology; ability to connect to global community of learners

**WELCOMING ENVIRONMENT:** Beautiful aesthetics; inviting exterior; school pride on display; appropriate color palette for grade levels

PHA

### WHERE WE ARE NOW

**CURRENT CONDITIONS:** State of the **District** 

**February** 15, 22 & 23

Community Engagement Session #1

### **VISIONING:**

21st Century **Programs and Facilities** 

March 15

6:00-7:30pm Lanphier High School



**Planning Principles** 

### March 28

6:00-7:30pm Southeast High School

### **VISIONING:**

**Educational Standards** 

### April 26

6:00-7:30pm Springfield High School

### **VISIONING:**

**Prioritization** 

### **May 10**

6:00-7:30pm Southeast High School

### **Final Vision**

**Document** 

### **May 22**

6:00-7:30pm Springfield High School



### HOW WE GET THERE

### **SOLUTIONS:**

**Review & evaluate** (4) master plan solutions

### August 23

6:00-7:30pm Springfield High School

> Community Engagement Session #7

### **SOLUTIONS:**

**Review & evaluate** (2) master plan solutions

### September 27

6:00-7:30pm Lanphier High School

Community Engagement Session #8

### **DECIDE:**

**Options forum** for master plan selection

### November 1

6:00-7:30pm Southeast High School

Community Engagement Session #9

THE BIG DAY

90th IASB • IASA • IASBO JOINT ANNUAL CONFERENCE

LEARN TOGETHER. LEAD TOGETHER.

34

# Building projects IN NEED

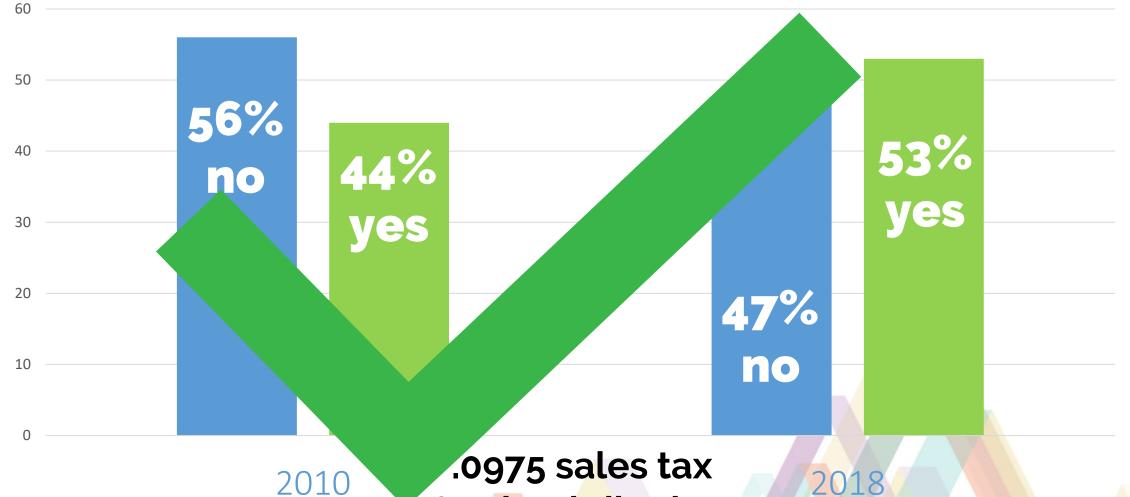
totaling

\$2241



## Election Results





1ASB • IASA • IASBO JOINT ANNUAL CONFERENCE
LEARN TOGETHER. LEAD TOGETHER.
November 17-19, 2023 • CHICAGO • #ILjac23

.0975 sales tax8 school districtsin county



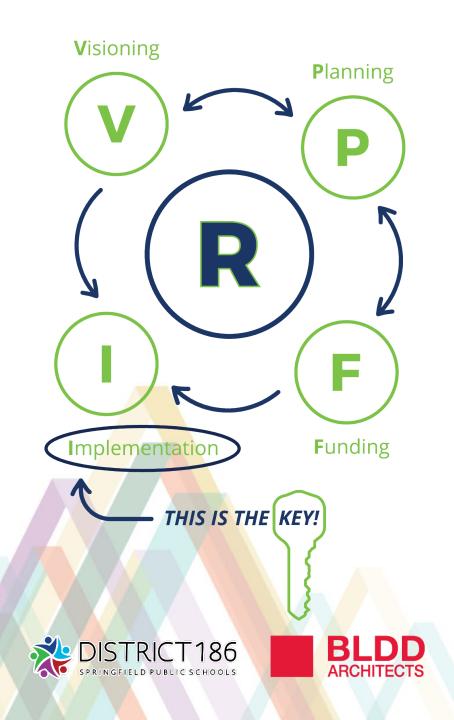
# Deliver WITH the Community





## The RESULT

A master plan that could be implemented in a harmonious way, while hitting all the right notes to fulfill a bold vision for Springfield Public School District 186.





## **Rigid Planning**





## **Elastic Planning**







Package 3 Secure Forty Odditations 1 1 996,653 1,005,552 1,055,552 1,005,552	Package	Draft Master Plan	Phase 1 Year	Duration	Phase 1 Cost	Total Escalated Cost	2020	2021	2022	2023	2024	2025	2026	2027	2028	2029
Package 3 Early HS. Implementation 1 1 3.33.734 3.402.846 3.402.946	Package 1	Security Cameras	1		996,653	1,026,552	1,026,552									
Package 4   HAAC Controllers Project   1   2   4,564,417   4,916,11   4,926,11   4,926,11   4,926,11   4,926,11   4,926,11   4,926,11   4,926,11   4,926,11   4,926,11   4,926,11   4,926,12   4,926,14   4,926,12   4,926,14   4,926,12   4,926,14   4,926	Package 2	Secure Entry Modifications	1		257,544	265,270	265,270									2
Package 5   Dubbit Elementary School   1   2   4.064.17   4.081.726   1.297.096   1.393.275   1.297.076   1.393.486	Package 3	Early HLS Implementation	1		3,303,734	3,402,846	3,402,846									
Package 5	Package 4	HVAC Controllers Project	1		921,451	949,095	949,095									*
Package   Black Hawk Elementary School   1   2   1,72,238   1,726,348   1,089,907   1,119,478   1,728,938   1,728,948   1,728,939   1,119,478   1,728,939   1,119,478   1,728,939   1,119,478   1,728,939   1,119,478   1,728,939   1,119,478   1,728,939   1,119,478   1,728,939   1,119,478   1,728,939   1,119,478   1,728,939   1,119,478   1,728,939   1,119,478   1,728,939   1,119,478   1,728,939   1,119,478   1,728,939   1,119,478   1,728,939   1,119,478   1,728,939   1,119,478   1,728,939   1,119,478   1,728,939   1,119,478   1,128,939   1,119,478   1,128,939   1,119,478   1,128,939   1,119,478   1,11		Butler Elementary School	1		4,064,417	4,261,704	1,674,540	2,587,164								**
Package 6   Fair View Elementary School   1   2   2,860,348   2,990,149   1,178,469   1,	Package 5	Dubois Elementary School	1		3,035,895	3,183,257	1,250,789	1,932,469								
Package   Fanklin Middle School   1   2   2,217,178   2,389,761   1,19,478   1,729,598		I I Productive Colored in Colored Colo	1		1,712,236	1,795,348	705,441	1,089,907								
Package 12   Springfield High School   1   2   3,661,913   3,819,662   3,200,700,004   4,172,970			1		2,860,348	2,999,189	1,178,463	1,820,726								
Package 8   Franklin Middle School   1   2   5,355,593   6,873,901   1,850,889   2,877,271   -     -	Package 6	Fairview Elementary School	1		2,717,179	2,849,071	1,119,478	1,729,593								
Package 8   Fanklin Middle School   1   2   4,630,143   4,854,890   1,907,619   2,947,271	S	Sandburg Elementary School	1		3,661,913	3,839,662	1,508,708	2,330,954								
Package 8	Parkage 7	Washington Middle School	1		6,555,593	6,873,801	2,700,904	4,172,897								
Package 9	. mexage /	Jefferson Middle School	1		3,279,100	3,438,268	1,350,989	2,087,278								
Fackage   Fack	Package 8	TOTAL TOTAL CONTROL OF THE CONTROL O	1		4,630,143	4,854,890	1,907,619	2,947,271								*
Package 10   New K 5   2   2   22,271,242   23,836,858   9,366,152   14,470,705	- delage o		1		5,302,517		2,184,637	3,375,264								
Camphire Field House (1)   5   2   12,136,661   14,315,820	Package 9	The state of the s	2		40,363,626	44,573,395		4,282,177	19,847,891	20,443,328						
Package 11   New Owen Marsh   3   2   17,928,682   19,943,796	- actuage 5	Lanphier Field House (1)	5		12,130,601	14,315,820					5,625,077	8,690,743				* .
Package 12	Package 10	New K-5	2		22,071,242	23,836,858		9,366,152	14,470,705							*
Package 12   Springfield High School - Early HLS   2   2   1,439,243   1,554,377   943,620	Package 11		3		17,928,682	19,943,796			7,836,462	12,107,334						*
Springfield High School	Package 12		2		5,817,563	6,282,946		2,468,741	3,814,205							•
Package 15   Springfield High School   7   3   36,882,796   47,216,686		Springfield High School - Early HLS	2		1,439,243	LINE ACCORDING ACCORDING		610,757	943,620							14
Springfield High School   7   3   36,882,796   47,216,686   -   -   -   -   -   -   -   4,536,119   21,024,910   21,625,657   -	Package 14	Springfield HS Field House (2)	5		12,130,601	TO STATE OF THE PARTY OF THE PA					5,625,077	8,690,743				**
Package 16         Wanless School         7         1         1,044,991         1,285,207         .	70.000000000000000000000000000000000000	Springfield High School	7		36,882,796	THE RESIDENCE OF THE PARTY OF T							4,536,119	21,024,910	21,655,657	•
Complete	Package 15	SSHS Field House (3)	5		17,972,541						8,334,040	12,876,092				-
Clincoln Magnet School   7	Package 16		7		1,044,991								1,285,207			*
Package 18         Paving/Playgrounds         4         1         1,976,542         2,224,616         -         -         2,224,616         -         <		Lincoln Magnet School	7		1,100,476	1,353,446							1,353,446			
Package 19         HLS at Southern View         4         1         270,421         304,361         -         -         304,361         -         -         304,361         -	Package 17	Later RUS	8		10000	100000000000000000000000000000000000000								871,190		_*
Total 21,225,332 40,801,351 46,912,883 35,079,639 19,584,194 30,257,579 7,174,772 21,896,100 21,655,657 - Cumulative Total Year 21,225,332 62,026,683 108,939,566 144,019,205 163,603,398 193,860,977 201,035,749 222,931,849 244,587,507 244,587,507			4													
Cumulative Total Year 21,225,332 62,026,683 108,939,566 144,019,205 163,603,398 193,860,977 201,035,749 222,931,849 244,587,507 244,587,507	Package 19	The state of the s	4	1	270,421	304,361				20.000 M.O.O.O.O.O.	*	•			*	*
																1/4
		Cumulative Total				Year	21,225,332	62,026,683	108,939,566	144,019,205	163,603,398	193,860,977	201,035,749	222,931,849	244,587,507	244,587,507









14 TRANSFER PACKAGES

PHASE 1

PHASE 2









## OUR SCHOOLS OUR FUTURE

VOLUME 4: IMPLEMENTING (TRANSFER PACKAGES)













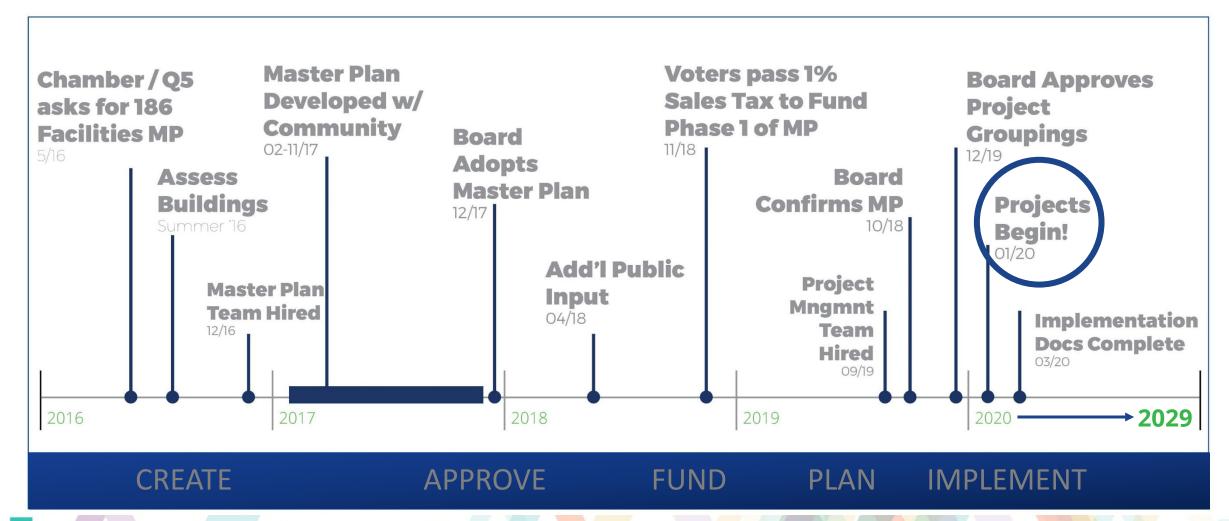
# Roll with the CHANGES





## OUR SCHOOLS OUR FUTURE

## Bringing our vision to life




















POLITICS

## Illinois Online Sales Tax Law Hits as Online Shopping Amanda Vinicky | November 2, 2021 9:23 pm









## \$224M **\$340**M

			otal Escalated										
Package	Draft Master Plan	Phase 1 Cost	Cost	2020	2021	2022	2023	2024	2025	2026	2027	2028	2029
Package 1	Security Cameras	894,970	894,970	894,970	-	-	-	-	-	-	-	-	-
Package 2	Secure Entry Modifications	161,580	161,580	161,580	-	-	-	-	-	-	-		-
Package 3	Early HLS Implementation	2,116,022	2,116,022	2,116,022	-	-	-	-	-	-	-	-	-
Package 4	HVAC Controllers Project	1,084,155	1,084,155	1,084,155	-	-	-		-	-	-	-	-
	Butler Elementary School	3,183,903	3,183,903	1,273,561	1,910,342	-	-	-	-	-	-	-	-
Package 5	Dubois Elementary School	3,407,043	3,407,043	1,362,817	2,044,226	-	-	-	-	-	-	-	-
	Harvard Park Elementary School	218,750	218,750	87,500	131,250	-	-	<b>-</b> >	-	-	-	-	
	Black Hawk Elementary School	3,457,093	3,457,093	1,382,837	2,074,256	-	· <del>-</del>	-	-	-	y <del>-</del> .	-	-
Package 6	Fairview Elementary School	3,462,464	3,462,464	1,384,985	2,077,478	-	-	-	-	-	-	-	-
	Sandburg Elementary School	2,619,560	2,619,560	1,047,824	1,571,736	-	-	-	-	-	-	-	-
Package 7	Washington Middle School	6,338,159	6,338,159	2,535,264	3,802,895	-	-	-	-	-	-	-	-
Fackage /	Jefferson Middle School	4,053,583	4,053,583	1,621,433	2,432,150	-	-	-	-	-			-
Package 8	Franklin Middle School	4,716,430	4,716,430	1,886,572	2,829,858	-	.=	•		-	-		-
1 ackage o	Grant Middle School	5,181,048	5,181,048	2,072,419	3,108,629	-	-	-	-	-	-	-	-
Package 9	Lanphier High School	103,000,000	103,000,000	-	-	10,300,000	46,350,000	46,350,000	-	: <b>-</b> ::	-	-	-
Package 10	New K-5	31,850,000	35,171,831		)-	-	-	-	3,378,967	15,661,510	16,131,355	-	-
Package 11	New Owen Marsh	22,000,000	23,520,907	-	:-	-	-	2,200,000	10,502,910	10,817,997	-	-	-
Package 12	Springfield Southeast HS	4,031,260	4,031,260	1,612,504	2,418,756	-	9.	-	-	-	-	-	-
Fackage 12	Springfield High School - Early HLS	-	-	-	-	-	-	-	-	-	-	-	-
Package 14	SHS Science Wing HVAC System	714,290	714,290	-	-	714,290	-	-	-	-	-	=	-
	Springfield High School	123,000,000	126,370,815	-	/-	-	12,300,000	55,350,000	58,720,815	-	-	-	-
	SSHS Lighting/Intercom	389,000	389,000	155,600	233,400	-	-	-	-	-	-	-	-
	SSHS Auditorium Renovation	4,239,550	4,239,550	1,695,820	2,543,730	-	-	-	-	-	-	-	-
Package 15	SSHS Toilet Renovation	974,480	974,480	389,792	584,688	-		-	-	-	-	-	-
	SSHS Gym AC and Locker Room	1,500,000	1,591,350	-	-	-	-	-	1,591,350	-	-	-	-
	SSHS Track and Existing Field	2,000,000	2,000,000	-	-	-	-	2,000,000	-	-	-	-	-
	SSHS Field House (3) & Front Entrance	32,500,000	36,966,312	-:	-	-	-	-	-	3,551,363	16,460,566	16,954,383	-
Package 16	Wanless School	7,348,873	8,271,221	=	-	-	-	-	-	·	8,271,221	( <del>-</del> )	-
	Lincoln Magnet School	962,005	1,082,745	-	-	-	-	-	-	-	1,082,745	-	-
Package 17	Later HLS	686,234	772,362	-	-	-	-	-	-	-	772,362	-	-
Package 18	Paving/Playgrounds	1,954,962	1,954,962	-	-	-	1,954,962	-	-	-	=	-	-
Package 19	HLS at Southern View	1,217,751	1,454,059	-	-	-	-	-	-	-	-	-	1,454,059
	Total			22,765,655	27,763,393	11,014,290	60,604,962	105,900,000	74,194,042	30,030,870	42,718,250	16,954,383	1,454,059
	Cumulative Future Total beginning						60,604,962	166,504,962	240,699,004	270,729,873	313,448,123	330,402,507	331,856,565
	Cumulative Project Total			22,765,655	50,529,048	61,543,338	122,148,300	228,048,300	302,242,342	332,273,212	374,991,462	391,945,845	393,399,904

90th IASB • IASA • IASBO JOINT ANNUAL CONFERENCE


LEARN TOGETHER. LEAD TOGE<mark>THE</mark>R.







## **Black Hawk Elementary**










## **Butler Elementary**









## **Dubois Elementary**







## **Fairview Elementary**









### Franklin Middle School









### **Grant Middle School**









### Jefferson Middle School










## Sandburg Middle School










## Washington Middle School









## What's Next

Package #5 — Design Ongoing

Package #10 ——— 2022-2024

Package #11 — 2023-2025

Package #14 — 2021-2027

Package #18 — 2023







## **Our Schools Our Future Website**





## Master Facilities Plan Phase 1 Update

June 2022





## Conclusion

### **Create A VISION**

**Deliver with the COMMUNITY** 

**Roll with the CHANGES** 





## Questions?



